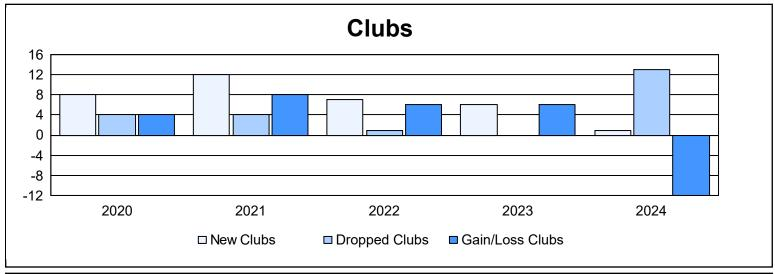
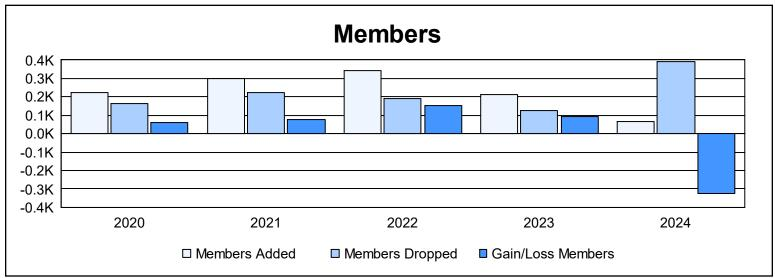
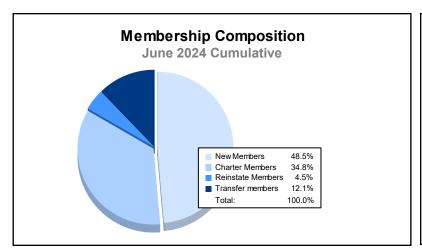
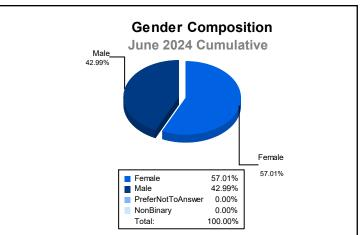
District R 3 As of June 2024 Cumulative

Year	New Clubs	Dropped Clubs	Gain/ Loss Clubs	New Members	Charter Members	Reinstate Members	Transfer Members	Total Member Added	Total Members Dropped	Gain/ Loss Members
2019-2020	8	4	4	65	153	7	1	226	163	63
2020-2021	12	4	8	115	174	1	9	299	222	77
2021-2022	7	1	6	172	161	11	0	344	189	155
2022-2023	6	0	6	79	132	4	0	215	123	92
2023-2024	1	13	-12	32	23	3	8	66	392	-326
Average	7	4	2	93	129	5	4	230	218	12









MBR0065 Page 2 of 2 8/14/2024 5:24:40PM